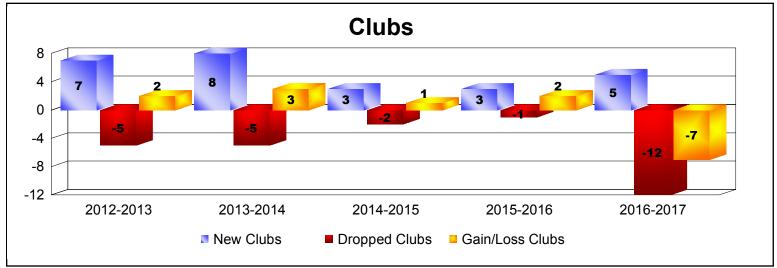
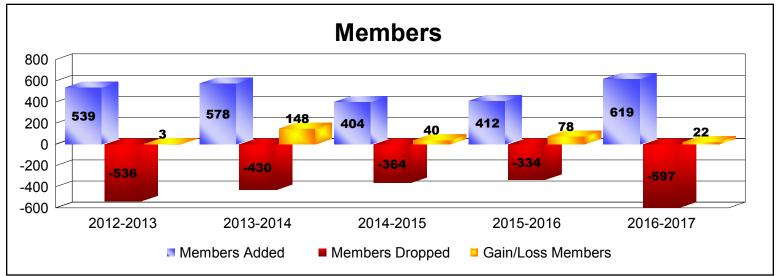
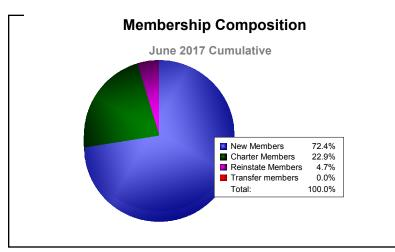
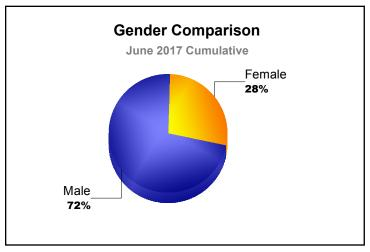
District 322 B1 As of June 2017 Cumulative

Year	New Clubs	Dropped Clubs	Gain/ Loss Clubs	New Members	Charter Members	Reinstate Members	Transfer Members	Total Member Added	Total Members Dropped	Gain/ Loss Members
2012-2013	7	-5	2	323	180	32	4	539	-536	3
2013-2014	8	-5	3	312	224	26	16	578	-430	148
2014-2015	3	-2	1	268	118	13	5	404	-364	40
2015-2016	3	-1	2	316	67	28	1	412	-334	78
2016-2017	5	-12	-7	448	142	29	0	619	-597	22
Average	5	-5	0	333	146	26	5	510	-452	58









MBR0065 Page 1 of 1 7/21/2017 12:50:19PM